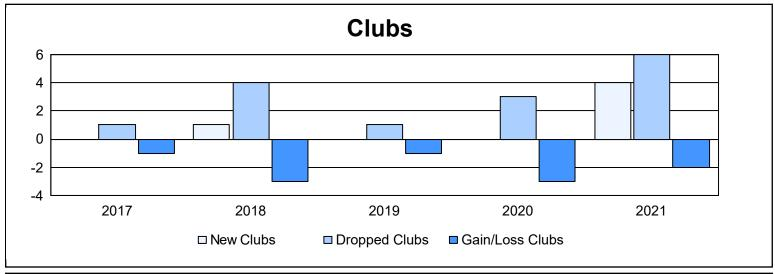
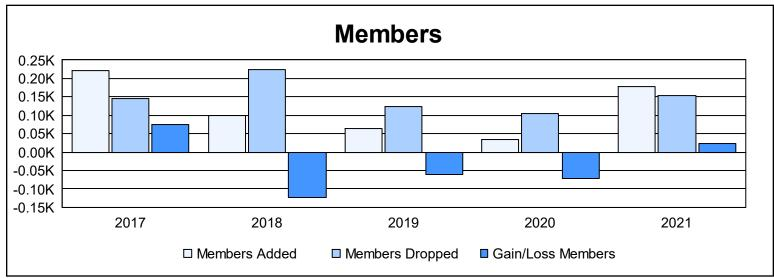
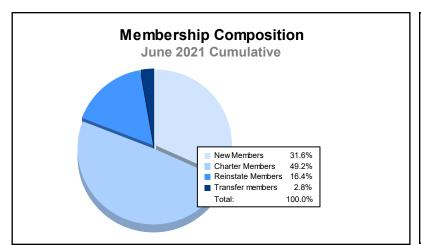
District F 3

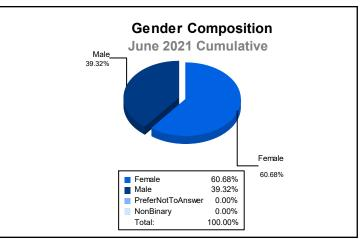
As of June 2021 Cumulative

Year	New Clubs	Dropped Clubs	Gain/ Loss Clubs	New Members	Charter Members	Reinstate Members	Transfer Members	Total Member Added	Total Members Dropped	Gain/ Loss Members
2016-2017	0	1	-1	173	6	37	5	221	146	75
2017-2018	1	4	-3	53	29	17	1	100	224	-124
2018-2019	0	1	-1	48	0	17	0	65	125	-60
2019-2020	0	3	-3	25	0	8	0	33	104	-71
2020-2021	4	6	-2	56	87	29	5	177	154	23
Average	1	3	-2	71	24	22	2	119	151	-31









MBR0065 Page 2 of 2 11/15/2021 2:31:55AM